

# LINE MATERIALS MAIN CONTENTS



# **NOTES**



# MAIN CONTENTS

# LINE MATERIALS - TABLE OF CONTENTS

Power Driven Anchors and Installation Equipment	11.4
Anatomy of a Utility Power Driven Anchor	
Anchor Rods, Eyenuts and Couplers	
Square Shaft - Anchors 35mm (13/8")	
Power Hub - Heavy Duty Anchors 57mm (2½")	
Swamp Anchors 38mm (1 $\frac{1}{2}$ ") Anchor Installation Tools	
Distribution and Transmission Line Hardware	
Helixon Helical Fittings Vibration Control	
Strain & Suspension Clamps	
Fabricated Fittings	
Line Hardware	
Insulators	K6
Insulated Systems	
Automatics	K7
Tower and Pole Steps	K7
Tower Step - BuckBolt with Anchor Point	
Pole Step - Removable	K7
Anchor Rod Pulling Eye - SPP	K7
Anchor Rod Pulling Eye	K7
Insulators	K8
Polymer Insulators - MacLean Power Systems	K8
Polymer Insulator Order System - MacLean Power System	
Line Post Insulators	
Suspension Insulators	
Braced Post Insulators	
Quality Toughened Glass Disc Insulators - LaGranja	
Earth Rod Drivers - iTOOLco	K12
Conductor Diameter Gauges - TEN	K12
Conductor Diameter Slide Gauge - AL, CU & ACSR	K12
Conductor Diameter Gauge - AL, CU & ACSR	K 12
Conductor Brushes and Cleaning	K13
Scratch Brush - "Dog-bone and Flat Round" - Madi	
Scratch Brush and Safety Knife - Madi	
Conductor Scratch Brushes	
	K 13
Stick Scratch Brushes - Hastings	
Connectors - CPI	K 14
Connectors - CPI	<mark>K 14</mark> K 14
Connectors - CPI	<mark>K 14</mark> K 14 K 15
Connectors - CPI  Wedge Clamps  Shear Bolt Wedge Clamp Tap Connector.  Connectors and Splices	<mark>K14</mark> K14 K15 K15
Connectors - CPI  Wedge Clamps  Shear Bolt Wedge Clamp Tap Connector.  Connectors and Splices  OPGW Joint Enclosure - Tykoflex	K14 K14 K15 K15
Connectors - CPI  Wedge Clamps  Shear Bolt Wedge Clamp Tap Connector.  Connectors and Splices  OPGW Joint Enclosure - Tykoflex  Joint Closure.	K14 K15 K15 K15 . K16
Connectors - CPI	K14 K15 K15 K16 . K16
Connectors - CPI	K14 K15 K15 K16 . K16 . K17
Connectors - CPI  Wedge Clamps Shear Bolt Wedge Clamp Tap Connector. Connectors and Splices  OPGW Joint Enclosure - Tykoflex Joint Closure  Asset Life Extension - ALE  Clampstar  Connector Corrector	K14 K15 K15 K16 . K16 . K17 K18
Connectors - CPI  Wedge Clamps Shear Bolt Wedge Clamp Tap Connector. Connectors and Splices  OPGW Joint Enclosure - Tykoflex Joint Closure.  Asset Life Extension - ALE  Clampstar  Connector Corrector  ClampStar Applications	K14 K15 K15 K16 . K16 . K17 K18 K18
Connectors - CPI  Wedge Clamps Shear Bolt Wedge Clamp Tap Connector. Connectors and Splices  OPGW Joint Enclosure - Tykoflex Joint Closure  Asset Life Extension - ALE  Clampstar  Connector Corrector ClampStar Applications Cobra Rods.	K14 K15 K15 . K16 . K16 . K17 K18 K18 K19
Connectors - CPI  Wedge Clamps Shear Bolt Wedge Clamp Tap Connector. Connectors and Splices  OPGW Joint Enclosure - Tykoflex Joint Closure.  Asset Life Extension - ALE  Clampstar  Connector Corrector  ClampStar Applications	K14 K15 K15 . K16 . K16 . K17 K18 K18 K19 K20

Test and Treat - Genics	K20
Fire Mesh - Genics	.K21
Fire Mesh	.K21
Pole Life Systems	K22
Strong, Lightweight Material	K22
Insulator Support	
Cross Arm Reinforcement	
Cross Arm Extension	
Pole Top Reinforcement - Vertical	
Laminated Wood Systems	
Pole Enforcer by LWS	K23
Greenjacket power outage protection	K24
Product Specifications	
Why Greenjacket is Unique	K25
Reliaguard Wildlife Mitigation Products	K26
Lightning Arrestor Guard	
Bushing Guards - Small	
Bushing Guards - Medium	
Universal Regulator Kit	
Voltage Regulator Kit - Siemens & Cooper	
Perch Preventer	
K-Line Clamp Top Insulator Guard	
Tie Top Insulator Guards	
Cross Arm Guard	
Reliawrap™ Premium Grade Pole Wrap	
Pipe Bus and Angle Bus Guards	
Protection Disc	K30
Wildlife Hot Stick Disc	K30
Wildlife Conductor Cover	K30
Stinger Covers - Salisbury	K30
'GreyEEL' - Reliaguard	.K31
The EEL Slider	.K31
Pole Repair	.K31
UPR Pole Repair - Polywater	.K31
Conduit / Duct Sealant Systems	K32
AFT Sealant System - Polywater	
FST Sealing System - Polywater	
FST-250KIT1 Duct Sealant - Polywater	
FSTBP™ Duct Sealant Burst Pack - Polywater	
FST MINI Duct Sealant - Polywater	K33
Transformer Leak Repair - Polywater	K34
PowerPatch™ Leak Repair Kit	K34
Cleaning wipes - Polywater	K35
Silicon Treated Wiping Cloth	
Boom Cleaner Wipes	
Hot Stick Cleaner and Water Repellent Wipe	K35
Silicone Wiping Cloths - Disposable	K35





### **Anatomy of a Utility Power Driven Anchor**

Kelly Bar Adapter engages the entire installation assembly to the torque motor output shaft of the Lifter Borer's driving equipment (typically 75mm x 75mm in Australia)


A torque limiting device can be installed between the Kelly Bar Adapter and Locking Dog assembly to monitor and control maximum torque values to prevent anchor failure

**Locking dog assembly** is bolted to the Kelly bar adapter. A pair of spring loaded dogs secure the Drive End Assembly and Anchor Rod

**Drive End Assembly/Torque Tube** engages the anchor hub & drives the anchor into the ground, either internally or externally depending on the anchor type

**Anchor Rod** connects the anchor to the eye and stay-wire, it is installed from within the drive end assembly.

# There are two common anchor types used in Australian Utilities

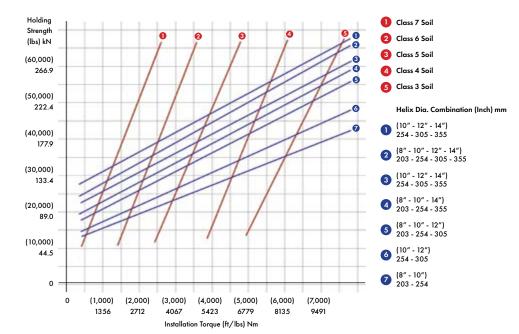


Drive End/
Torque Tube seats internally
These anchors have a 13,558Nm
Ultimate Torque Capacity
Designed for Tough Terrain e.g. Rocky
Ground




Drive End/
Torque Tube seats externally
These anchors have an 8,135Nm
Ultimate Torque Capacity
Designed for Normal Ground
Conditions

### Holding Capacity for Multiple - Helix Power Shaft Anchors







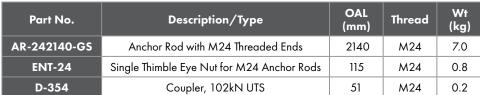
tengroup.com.au



CONTENTS




# **Anchor Rods, Eyenuts and Couplers**



Stainless Steel Rods and longer rods also available

# MacLean



# Square Shaft - Anchors 35mm (13/8")

Part No.	Туре	UTS Torque (Nm)	Helix Size (mm)	Thread	External Hub (mm)	Wt (kg)
D-104-6-M24	C: I		250	M24	35	5.9
D-114-6-M24	Single	le	300			7.3
D-44-2-6-M24		0125	100			7.7
D-104-2-6-M24L	T	8135	250			15.9
D-114-2-6-M24	Twin		300			16.8
D-134-2-6-M24			355			20.3

# Power Hub - Heavy Duty Anchors 57mm (21/4")

Part No.	Туре	UTS Torque (Nm)	Helix Size (mm)	Helix Thickness (mm)	Thread	Internal Hub (mm)	Wt (kg)
TD225-64M24			150	9.5			3.7
TD225-84M24			200	9.5			5.1
TD225-104M24	Single	13558	250	9.5	M24	57	6.4
TDH225-114M24			300	12.7			9.8
TDH225-134M24			355	12.7			12.2



# Swamp Anchors 38mm (11/2")

Used in soft ground areas where additional helices are required

Part No.	UTS Torque (Nm)	Length (m)	Helix Size (mm)	External Hub (mm)	Wt (kg)
D-6634	7457	1.0	250 & 300		21.8
D-6636	/43/	1.7	200, 250 & 300		29.5
D-6625-U	8100	2.13	Extension Shaft	38	25.8
D6602US		0.43	Single Guy Attachment		4.2
D6606US		0.43	Triple Guy Attachment		4.2




### **Anchor Installation Tools**

Slingco Part No.	Chance Part No.	Description	Details
SAE14309	C303-0075	Kelly Bar Adapter	Suit 75mm x 75mm Drive - 6 hole configuration
SAE10425	C303-0069HD	Locking Dog Assembly	For 133mm 5¼" Bolt Circle - 6 hole configuration
SAE09639	C102-1583	Drive End Wrench (Standard)	2.1 m OAL, Used for both 35mm (13/4") Square Shaft & 57mm (21/4") Socket Power Hub Anchors
SAE08666	C303-1064	Drive End Wrench (Hybrid)	2.1 m OAL, Used for both 38mm (1½") Square Shaft Swamp Anchors & 63mm (2½") Socket Power Hub Anchors

### CONTENTS














# **Distribution and Transmission Line Hardware**

# **Helixon Helical Fittings**

- Dead Ends
- Armour Rods
- Splices
- Top Ties
- Guy Guards
- Guy Locks

### **Vibration Control**

- Spiral Dampers
- Stockbridge Vibration Dampers
- Spacer Dampers
- Spreader Rods

# **Strain & Suspension Clamps**

- Suspension clamps
- Pivot Suspension Clamps
- Helixon Suspension Clamps
- Cast Iron Clamps
- Strain Clamps

### **Fabricated Fittings**


- Shackle Straps
- Cross Arm Braces
- Saglinks
- Yoke Plates
- Link Plates
- Guy Thimbles
- Eye Bolts
- Pole Steps
- Pins and Hooks

### **Line Hardware**

- Insulator Fittings
- PG Clamps
- Split Bolts
- Compression Dead-ends
- Compression Mid-span joints
- Compression Non-Tension
- High Temperature Fittings

### **Insulators**

- Glass Disc Insulators
- Polymer Suspension
- Porcelain Line Post
- Polymer Line Post
- Porcelain Pin Type
- Porcelain Disc
- Porcelain Strain














# **Insulated Systems**

- LV ABC Bolted Clamps
- LV ABC Hardware
- Installation Tools
- HV ABC Bundle Restraints
- HV ABC Suspension Assemblies
- HV ABC Brackets, Hooks and Clamps
- HV ABC Installation Rollers





- Automatic Deadends
- Automatic Splices (Pop-up insertion verification tab)





# Tower and Pole Steps

# **Tower Step - BuckBolt with Anchor Point**

- Safe method for climbing towers
- Available in 16mm (5/8"), 19mm (3/4") 22mm (7/8") & 25mm (1")
- BuckBolt & Flanges are a 2,270kg rated Anchor point
- Optional Left & Right hand Flange
- Designed for Steel Tower



# Pole Step - Removable

- "Non Slip" Step
- Captured Safety Pin
- Easy to Install 25mm Expansion Anchor Bolt
- Designed for Steel and Composite poles



# **Anchor Rod Pulling Eye - SPP Anchor Rod Pulling Eye**

### Part No: SPP-PE1

- Designed to assist in tensioning guy wires
- Offset eye for 3 tonne hook or shackle, allows easy dead end attachment
- Adjustable wedge allows for maximum rod diameter
- Body and wedge made from ductile iron with high strength bolt
- WLL 5:1 26kN
- Breaking Load 133kN
- Suits Anchor Rods 13mm 32mm Diameter
- Weight 2.3kg





CONTENTS







### **Polymer Insulators - MacLean Power Systems**

### Why Partner with MacLean?

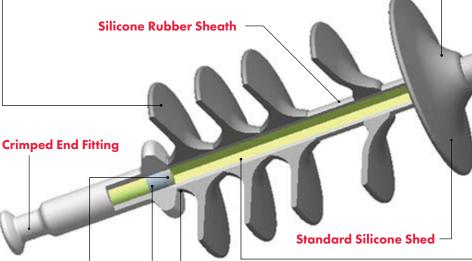
With a proven track record of excellence, commitment to innovation, and a dedication to meeting the unique demands of the modern market, partnering with Maclean for the supply of polymer insulators is a strategic choice that promises a multitude of benefits. As industries continue to shift towards more sustainable and efficient solutions, polymer insulators have gained immense prominence due to their exceptional electrical performance, durability, and environmental advantages. At Maclean, they've harnessed years of expertise to craft polymer insulators that not only meet but exceed industry standards. Their relentless focus on research and development ensures that their products are at the forefront of technological advancements, offering you cutting-edge solutions that can enhance the reliability and efficiency of your operations.



# **MADE IN THE USA**

### **Stacked Shed**

The MPS Stacked Shed configuration offers inherent protection against material aging in critical areas of the sheath and resists the resultant material erosion when installed in highly contaminated environments (resistance to Water Droplet Corona). In addition, stacked shed profiles enhance the ability of the insulator to resist mechanical damage in these most critical areas during transportation and installation.



- Primary Secondary Tertiary

### **P-S-T End Fitting Seal**

# The P-S-T sealing system is a triple seal design with built-in redundancies.

Primary Seal - rubber sheath compressed into chamfer of end fitting.

Secondary seal - RTV silicone applied to core / end fitting interface.

Tertiary seal - final external RTV seal applied to sheath / end fitting interface.

The P-S-T system has clearly shown its superiority to withstand moisture penetration.



### Silicone Rubber

MPS uses a Silicone formulation that has been unchanged since the early 80's. The Si-O molecular bonds (inorganic backbone of Silicone) are very stable and have bond strengths higher than sunlight, making the silicone resistant to UV degradation. In addition to providing protection against the effects of ultraviolet radiation, electrical aging, and corona effect, silicone exhibits hydrophobic properties; which provide excellent recovery characteristics to control leakage currents in highly polluted or coastal environments.

The MPS silicone rubber formation has consistently outperformed other silicone formulations in its hydrophobicity, its hydrophobicity recovery rate, and enhanced electrical properties in contaminated environments.

### **CR E-Glass Core**

MPS uses "Boron Free" Corrosion Resistant E-Glass on all its insulators for its High Electrical Integrity & High Resistance to acid corrosion. The boron free formulation of the fiberglass core makes it resistant to nitric acid attacks and stress corrosion. There has never been a brittle fracture of a CR E-glass Insulator in over 30 years of use.

### **Dual Manufacturing Processes**

MPS offers suspension insulators made using two unique manufacturing processes, Molded and Modular, to meet the various needs of the transmission market. Both designs use the same features and materials; MPS Silicone, PST Seal, CR E-Glass, Stacked Sheds, & Smart Fit Corona Rings.



# LINE MATERIALS CONTENTS


# **Polymer Insulator Order System - MacLean Power Systems**





### **Line Post Insulators**

Line	Line Post Insulator Ordering System													
H2	9	0	1	0	04	45	,	/		)	(	S	S	022
SML	Tow	er SF	Line	e EF	Rubbe	r Length	Leal	kage		Coron	a Ring	Shed I	Pattern	Shed Count
H=Horiz.	1_=Flat B		1_=Drop Tong	lue	Linear		V=Vario			Tower	Line	SS=Stan		
V=Vert. 0=1.5"	3_=3"Bol 4 =Stud		2_=Trunion 3 =3" Bolt Cir	rcla	Distance EF to EF		M=Mol	ded	X=	None	None	AL=Stan XG=She	dard Alt.	
1=2.0"	5_=5" Bo		5_=5" Bolt Cir		LI IO LI				A=	None	6"	XH=She		
2=2.5"	6_=Swive		6_=Vert. Truni	on					B=	None	12"	XV=Shee	d Profile	
3=3.0" 4=3.5"	7_=7" Bo 8 =Anch		7_=F-Neck C_=Ext. Drop	Tonque					C=	None	17"			
7=1.75"	9_=Gain		D_=Double Tr						E=	None	12"			
	X0_=No	EF	E_=High Str. B											
			F_=Vert. RAM											
			H_=Horiz. RA	M Bracket							ar/Extrud			
			X0_=No EF				M=Mol	ded Lea	kage	e Injecti	on Molded	MFG		



### **Suspension Insulators**

Susp	ension Ins	ulator Ordering	System				
<b>S</b> 1	40	80	045	V	x	SS	022
SML	Tower SF	Line EF	Rubber Length	Leakage	Corona Ring	Shed Pattern	Shed Count
\$1=25K \$5=30K \$6=36K \$2=50K \$4=80K	5_: 6_: 7_: 8_: 9_:	eY-Clevis =Tongue =Clevis =Socket =Ball =Oval Eye =None	to End Fitting  V=Variable Lea	V=Variable M=Molded akage Modular/ akage Injection N		SS = Standard 6S = Standard Et 9S = Standard Et 5S = Standard At 6L = Std. Alt. EHV 9L = Std. Alt. EHV 5L = Std. Alt. EHV 5L = Std. Alt. EHV 6 = Max. Alt. Et A9 = Max. Alt. Et A7 = Max. Alt. Et T5 = Triple Alt. T6 = Triple Alt. T7 = Triple Alt. T5 = Triple Alt. T5 = Triple Alt.	HV2 HV I. I. I/1 I/2 V AAII. HV1 HV2 HV



### **Braced Post Insulators**

Brac	Braced Post Insulator Ordering System									
B2	90	1	057	В	1	1	068	MX		
LP OD	Tower SF	Line EF	Section Length	Hardware Type	Brace SML	Brace EF	Height	Custom #		
B1=2.0"	10=Flat Base Upswept	1=Drop Tongue	Pole to	V=Basic Hdwr	1=25-27k	1=Eye/Eye	Base to Vang	V=Variable		
B2=2.5"	11=Flat Base O Deg.	5=5" Bolt Circle	Conductor	M=Turnbuckle	5=30k	2=Y/Ball	Distance	M=Molded		
B3=3.0"	1C=Flat Base Fixed	C=Ext. Drop Tongue	CL	P=Adj. Plate	6=36k	3=Eye/Ball				
B4=3.5"	50=5" BC	E=High Strength Bracket		X=None	2=50k	4=Y/Eye				
	6_=Swivel Base	F=Vert. RAM Bracket			,	5=Y/Y				
	80=Anchor only	H=Horiz. RAM Bracket				6=Sock/Ball				
	90=Gain Base Upswept									
	91=Gain Base 0 Deg.									



### **V-String Assemblies**

A "V-String" is basically an assembly including the above Suspension Insulators, and a yoke plate.

Contact TEN with your specification and we will suggest the appropriate assembly.

### CONTENTS













# **Quality Toughened Glass Disc Insulators - LaGranja**

LaGranja glass discs provide the most cost effective transmission insulation technology when considering safety, reliability and resilience.

#### **Features and Benefits**

- Glass shells undergoing three thermal shock cycles followed by a soak test
- Automation incorporated with cap and pin assembly and using alumina cement hot cured
- Cap flocking (polyamide fibres) incorporated in caps reducing Corona and RIV
- Approvals for use with the most demanding utilities in the world
- Almost 90 years of manufacturing, headquartered in Spain

### Standard profile insulators

These are the most common and most frequently used insulators for lines in low pollution environments, where they perform well due to their small, well-spaced ribs and a creepage distance which exceeds the requirements of the IEC 60305 and ANSI C29.2 standards.

### **Anti-pollution or Anti-fog profile insulators**

We offer two different shapes which are recommended for areas with medium to heavy pollution. Their longer creepage distance, which exceeds the requirements of the IEC 60305 standard, is achieved due to deeper ribs and reduces the effects of pollution without increasing the length of the string.

### **Aerodynamic profile insulators**

Due to their completely flat dielectric profile, this type of insulator is highly recommended for desert areas because the absence of ribs helps to reduce the accumulation of residues, particularly on the inner surface of the dielectric. At the same time, its shape permits regular and constant airflow which enables the wind to perform a self-cleaning process.

These can also be used in areas of critical industrial or mixed pollution (desert and industrial pollution).

### **Ordering Information**

Capacity	STANDARD	ANTI POLLUTION	OPEN PROFILE
(kN)	Part No.	Part No.	Part No.
70	E-70-127 E-70Z-146*	E-70PPZ-146*	E-70D-146
120	E-120Z-146*	E-120PPZ-146*	E-120D-127 E-120D-146
160	E-160Z-146* E-160Z-170*	E-160PZ-146* E-160PZ-170*	E-160D-146 E-160GD-146
210	E-210Z-170*	E-210PZ-170*	E-210GD-170
240	E-240Z-170*	E-240PZ-170*	-
300	E-300-195	E-300P-195	-

<sup>\*</sup>Z = Anti-corrosion zinc sleeve collar on pin







High solids content RTV
Slicone "Si-COAT 570 hs",
with optimally-sized alumina
trihydrate (ATH) particle
including good tracking and
erosion resistance & excellent
hydrophobicity

# LINE MATERIALS

### **Factory Applied RTV Silicone Coating**

Silicone-coated insulators offer an excellent alternative which guarantees optimum performance for high voltage overhead lines in areas with heavy pollution. They minimise leaking currents and thereby reduce operation and maintenance costs. The product used to coat the insulators is Room Temperature Vulcanization (RTV) silicone which contains mineral fillers embedded in the silicone itself. SILGLASS® insulators are made using Si-COAT® RTV Silicone HVIC Technologies by CSL Silicones Inc.

This silicone increases the hydrophobic nature of the insulator's surface, with a Lotus leaf effect, thereby improving its performance in polluted areas. Furthermore, the fillers absorb the energy of any possible electric arcs and serve to protect the integrity of the coating. Siliconecoated insulators are an economical solution because they eliminate the need to regularly clean glass insulators whilst still maintaining the mechanical reliability that glass suspension insulators have demonstrated over the years.

Industrial application: pre-coated insulators:

The inherent characteristics of an industrial process and the quality and process controls done in LGI exceed far beyond the most demaning requiremnts of the RTV silicone application guide. The industrial application allows to obtain even and homogeneus coating thickness, minimizing waste of material and ensuring an excellent adherence to the glass surface. This translates into a long service life.

Silicone-coated insulators are the result of bringing together high quality insulator technology and high performance silicone, combined by the most advanced application technology. It has the heritage of mechanical reliability together with excellent performance against pollution.

This is a fantastic solution being used the more and more on a large scane in the world's main Transport and Distribution Networks.

- Combines toughened glass with hydrophobic properties of polymers
- Available fully coated or undercoated shell
- Suitable in severely polluted areas where washing was previously required

### **Ordering Information**

Capacity	STANDARD	ANTI POLLUTION			
(kN)	Part No.	Part No.			
120	E-120Z-146_SIL*	E-120PPZ-146_SIL*			
160	E-160Z-146_SIL* E-160Z-170_SIL*	E-160PZ-146_SIL* E-160PZ-170_SIL*			
210	E-210Z-170_SIL*	E-210PZ-170_SIL*			

<sup>\*</sup>Z = Anti-corrosion zinc sleeve collar on pin



### **SHIPPING - SPECIAL CARE IS TAKEN**

Insulators are packed in short strings inside wooden crates which are custom-made for each model. The crates also have a plastic strap or band to guarantee stability and easy handling. LGI has a reinforced packing system that provides additional protection appropriate for their surface treatment.

Special care is taken during the transport and storage of these products.

CONTENTS





### **Earth Rod Drivers - iTOOLco**

#### Part No. Various

Safely drive 9.5mm, 12.7mm, 14mm, 16mm and 19mm Earth rods into the ground in under a minute with iTOOLco's Ground Rod Dawg<sup>TM</sup>. Once the rod is driven down far enough the tool can be used to hammer from top to finish the driving.

- Hardened tool steel construction for long life
- Multiple size rods can be driven
- SDS Max driver bit for positive connection and secure driving of rods



Drive the rod down to a comfortable height



Never drive earth rods from

a ladder again

Then complete the driving by hammering from the top

Part No.	Description	Earth Rod Size (mm)	Driver shaft
GRD01	Earth Rod Driver	12.7 to 19	SDS Max
GRDXL34		19	D 11
GRDXL01		25	Demo Hammer

# **Conductor Diameter Gauges - TEN**

# Conductor Diameter Slide Gauge - AL, CU & ACSR

Part No. CG-430-AU

- HDPE slide gauge quickly & easily identify conductor OD
- Designed for Australian AL, CU & ACSR conductors
- Measure Live Conductors
- ullet For conductors 4.0 30mm  $oldsymbol{arnothing}$
- Fits universal sunrise fitting

Part No.	Dimensions (mm)	Wt (kg)
CG-430-AU	287 (L) x 104 (W) x 10 (D)	0.26

### **Reduce Incorrect Conductor Identification**



### Conductor Diameter Gauge - AL, CU & ACSR

### Part No. CG-EQL-Series

Quickly & easily identify common overhead electrical distribution conductor or wire sizes in AL, CU & ACSR. Markings include conductor name, stranding and overall Diameter.

- Hole in base for use with a shotgun stick and hanging storage
- Imperial and metric sizes included
- Precision machined from lightweight aluminium alloy

Part No.	Conductor Range	Dimensions (mm)	Wt (kg)
CG-EQL-ALCU	Copper 7/.064 – 4.87mm to 19/2.75 – 13.8mm Aluminium Locust – 7/.093 - 7.08mm to Taurus - 19/4.75 - 23.80mm	257 (L) x 91 (W) x 14 (D)	0.75
CG-EQL-ACSR	ACSR Quince - 5.25mm to Wolf – 18.13mm	209 (L) x 91 (W) x 14 (D)	0.65













# **Conductor Brushes and Cleaning** Scratch Brush - "Dog-bone and Flat Round" - Madi

- Designed to encourage linemen to brush with a more convenient and ergonomic design making it more convenient than ever before
- Replaceable brush inserts make a cost effective solution
- Suitable for use up to 45mm conductor
- Made from Non-conductive materials
- Minimise open neutrals and bad connections by brushing conductors properly

### Part No. DBWB-1

• Dog-bone design, colour and marking for copper one end and aluminium the other

### Part No. FRWB-1

- Designed for both flat and round connection such as palms
- Replaceable brush inserts suitable for both flat and round ends

Part No.	Description	Wt (kg)
DBWB-1	Dog-bone Scratch Brush (includes one set of inserts)	0.25
FRWB-1	Flat Round Scratch Brush (includes one set of inserts)	0.25
LWB-1	Replacement Wire Brush for DBWB-1	0.10

### Scratch Brush and Safety Knife - Madi

#### Part No. BB-2S

- Integrated wire brush for cleaning conductors to make better connections
- Replaceable brush inserts make a cost effective solution
- Suitable for use up to 25mm conductor
- Blunt Tipped fold-away blade for added safety
- Stainless steel blade for maximum durability and sharpness

Part No.	Description	Wt (kg)
BB-2S	Fold-away Safety Knife and Round Scratch Brush	0.23
WB-1	Replacement Wire Brush for BB-2S	0.10

### **Conductor Scratch Brushes**

### Part No. SB-3 & SB-4

- Used for preparing the surface of conductor prior to applying a connector/splice
- Tough stainless steel bristles resist rust
- Copper or aluminium available use only on specified conductor to prevent cross contamination

Part No.	Colour	Conductor Type	Wt (kg)
SB-3	White	Aluminium	0.10
SB-4	Black	Copper	0.10

### **Stick Scratch Brushes - Hastings**

Part No. Various





Part No.	10-178	10-180	10-179
Description	Complete "V" Brush unit with Handle for Gloved Hands, Shotgun Ring, Replaceable Brushes (10-179)	Complete "V" Brush unit with Universal Head Attachment, Replaceable Brushes	Pack of 10 Replacement Brushes
Material	Thermoplastic Handle & S/S Bristles	Al Alloy Body & S/S Bristles	S/S Bristles

### CONTENTS









### **Connectors - CPI**

### **Wedge Clamps**

Wedge Clamp Connectors consist of a spring "C"-Body and wedge combined with a "shear-head" bolt offering a high performance permanent connection that is low resistance, durable and easy to install.

Replaces fired on connectors

### Maintains low resistance connections at all times

The spring body of the connector will flex and maintain a constant force as thermal cycling causes conductors expand and contract.

### Simple and safe installation

During installation, when proper spring tension is achieved, the shear head bolt will break off giving the installer a positive indication of a correctly completed connection. No special tooling required.

- Can be installed liveline with hot-sticks
- Al-Al, Cu-Cu and Bi-Metal (Al-Cu) available
- For use in all applications including critical high load areas and on overloaded circuits
- May be used in highly corrosive environments including salt laden areas to connect copper conductors
- High-conductivity grit type corrosion inhibitor is factory applied for long life
- Removable and reusable with no damage to conductor
- Remains permanently locked through fault current or power surges
- Meets or exceeds the current carrying capacity of the conductors being connected
- Complies with AS/NZS 1154

### Also available from Connector Products Inc

HTC SERIES HOTLINE
TAP CONNECTOR



HTC SERIES HOTLINE
PAD CONNECTOR



OPGW BOLTED DEAD END FIBRE OPTIC



OPGW DOWN LEAD CLAMPS FIBRE OPTIC



EARTH
GRID CONNECTOR



RUNNING RAIL CONNECTOR

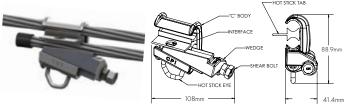




### CONTENTS

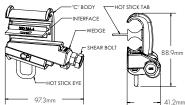
# **Shear Bolt Wedge Clamp Tap Connector**

### Part No. Various



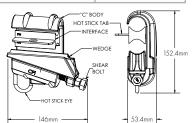
Description	Main Conductor Range (mm)	Tap Conductor Range (mm)
4 Series AL Tap Connector	4.11 to 14.57	4.11 to 14.57





Description	Main Conductor Range (mm)	Tap Conductor Range (mm)
350 Series AL Tap Connector	14.56 to 17.37	4.11 to 17.37



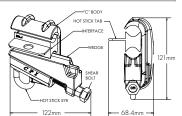


Description	Main Conductor Range (mm)	Tap Conductor Range (mm)
795 Series AL Tap Connector	24.71 to 33.02	4.11 to 33.02

# Available with Hot Stick Eyes

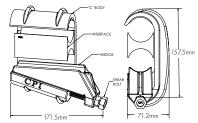
Description	Main Conductor Range (mm)	Tap Conductor Range (mm)
4 Series CU Tap Connector	5.89 to 13.46	4.11 to 13.46





Description	Main Conductor Range (mm)	Tap Conductor Range (mm)
336 Series AL Tap Connector	16.91 to 24.20	4.11 to 24.20





Description	Main Conductor Range (mm)	Tap Conductor Range (mm)	
1272 Series CU Tap Connector	34.16 to 46.32	8.02 to 46.32	

### Contact TEN for customised Conductor Charts for your network and Crossover to Ampacts

### **Connectors and Splices**

### Stirrups



	Part No.	Range (mm)	Feature
=	102011	4.11 -7.42	
	102010	7.42 -10.11	
	102009	10.52 - 13.26	550amp bail rating
	264124	12.75 - 14.56	
	336915-1	14.88 - 18.39	

### **Automatic Splices**





### **Piggy Back Clamp**

Part No.	Range (mm)	Feature
6002248	5.2 - 28.0	Shotgun Ring

### **Earth Grid Connectors**



	Part No.	Main Range (mm)	Tap Range (mm)
	900102	Stranded 13.26-14.61 Rod 14.12 (5/8)	Stranded 9.35-10.64
2		Rod 12 (½)	Stranded 10.64
	Stranded 9.35- 0.64	Stranded 9.35- 0.64	Stranded 9.35-10.64
	900103	Stranded 13.26 Rod 12 (½) - 14.12 (5/8)	Stranded 7.42

CONTENTS





# **OPGW Joint Enclosure - Tykoflex**

The T240 Joint Closure is part of a modular system of lockable closures made of acid proof stainless steel. The main benefits of the system are superior flexibility, easy handling, and tightness against overpressure as well as vacuum. The closures are designed for use in demanding environments. Together with desiccator the closure remains free of humidity even under extreme conditions.

The closure is suitable for use above ground attached to high voltage towers, poles, walls or other support structures. The Tykoflex closure can be tailored to almost any required configuration. It is designed to provide water and pressure-tight environmental protection for optical fibres and optical fibre splices for all cable designs. The closure is therefore suitable for ground installations in manholes, tunnel systems and sewage lines.




### **Joint Closure**

### Part No. T240

- IP69/K Rated
- 316L Acid Proof stainless steel closure
- · Modular design with few parts
- Splicing in Multicassette fibre organizers
- V-clamp and EPDM rubber O-ring sealing
- Rugged design
- Quick and easy installation
- High fibre count capacity
- Suitable for use in harsh environments
- Lockable with optional locking cap and padlock



For more information or a quote on your OPGW project contact TEN with your cable specifications







# LINE MATERIALS CONTENTS

### **Asset Life Extension - ALE**

Utility grids face a host of asset management challenges as a result of the environment in which they operate. The question is always how we can mitigate the impact of these environmental conditions or events, be they planned or unplanned.

Themes arise from these issues including Network Resilience, System Hardening and Asset Life Extension. All have a particular narrative and commonality among utilities, and all are intertwined in the operation of a utility system.

TEN continues to lead and innovate this space working with global manufacturers on technologies that allow utilities to integrate these proven systems and solutions into their asset management framework. These products can be broadly considered as:

- System Hardening Polywater duct sealants, Reliaguard & Greenjacket wildlife protection, Genics wood preservative and fire barriers
- Network Resilience Polywater lubricants, La Granja Insulators and Tykoflex OPGW Enclosures
- Asset Life Extension Leak repair for oil filled and SF6 Equipment, Induron corrosion protection and Clampstar connector correctors Pole Life Systems & LWS Pole Enforcer





CONNECTOR CORRECTOR



CONNECTOR CORRECTOR









POLE ENFORCER





CONTENTS



Failing connectors are repaired with NO power interruption

### Install by:







### **Clampstar**

### **Connector Corrector**

ClampStar® is an Engineered Electrical & Mechanical Shunt also known as a Connector Corrector that is intended to correct and reinforce the deteriorated electrical and mechanical performance of hot, aged or degraded midspan joints and other connectors, clamps and fittings.

A popular use of ClampStar® is to increase the performance rating of existing midspan joints and other connectors, clamps and fittings for the purpose of increasing line ampacity that may be presently limited by current connections.

ClampStar® eliminates risk and prevents catastrophic connector failures before they happen, and are installed in just minutes.

#### **Distribution class**

Available in both standard and light configuration. Light is suitable for slack strung and lightly tension spans. Can be supplied with nickel plated keepers for copper conductors.

#### Transmission class

Available in standard, heavy and full tension configurations. Designed with an integral fastening assembly containing a specially designed, captive keeper assemblage that provides a high conductivity path and incorporates flat and Belleville washers to maintain compressive force regardless of temperature induced contraction and expansion. Integrated corona shield means no extra items required to complete your installation.

ClampStar Connector Corrector selection matrix SCAN or CLICK the QR-Code



### ClampStar® provides great benefit to the utility:

- Lightweight design installs in less than 10 minutes!
- Permanent installation for damaged conductors, deadends, midspan joints & suspension clamps on Aluminium, ACSR & Copper conductors, OPGW, Overhead Earth or Shield Wires
- Easily installs over existing connectors or suspension points
- No additional rigging equipment required such as special mechanical grips, Come-Alongs, jumpers or cutters
- Can be installed with hot stick or barehand methods
- Available for copper, ACSR and all aluminium stranded conductors

SCAN or CLICK
QR-Code for a varierty
of ClampsStar
instalation videos



Connector Correctors are available for all common conductors and applications. Bespoke designs available, contact

TEN with your connector challenge







# **ClampStar Applications**

### **Failing Mid-Span Joints**

### **Part No. CSR Series**

- Failing midspan joints are repaired with NO power interruption and splice replacement is no longer necessary
- The electrical and mechanical integrity is restored to the joint and ampacity is increased
- The units are pre-shipped with a proprietary high performing inhibitor ensuring the best possible connection at the interface
- The units are simply placed over the damaged midspan joint and the shear off bolts tightened with a battery impact drill or podger



### **Damage at Suspension Clamps**

#### **Part No. CSS Series**

- ClampStar® provides an elegant, economical and easily installed solution for restoring the electrical and mechanical integrity of conductor damage at the suspension clamp, without the need for costly re-stringing
- Safe-T-Link Tether assemblies are available for suspension clamp applications requiring additional mechanical support where the tensile strengths of the conductor have been compromised.



### **Failing Dead-Ends**

### **Part No. CSS Series**

- The ClampStar® dead end assemblies can be installed from a helicopter or basket, working live, in as little 15-30 minutes
- The restoration of mechanical integrity is accomplished with the Safe-T-Link tether. The
  purpose of the tether is to "arrest" any possible elongation of the original deadend
- Deadend solutions can be custom designed to meet your construction



### **Conductor Repair**

#### **Part No. CRU Series**

- Classic Connectors ClampStar® Repair Units are a cost effective and time efficient solution to repairing damaged conductors including OPGW outer strands damaged by lightning strikes
- Installation takes less than 10 minutes and units can be installed without power disruption barehand or by hot stick.
- The units are simply placed over the damaged section of conductor/OPGW and the shear off bolts tightened with a battery impact drill or podger.



### **Body Snatcher Gripper Tool**

### Part No. CS-BSGT

Utilised to hold the ClampStar body in place during installation. Installed on each end of the body of the ClampStar® Repair Units for Live Line installation.

- Constructed of Lightweight Aluminium
- Fitted with Universal Sunrise head. Suits all major Live Line stick manufactures





CLICK or SCAN the QR-Code to watch the application video







# **Test and Treat - Genics**

Genics TEST & TREAT address each of the mould and decay degradation issues facing your wood pole network. Cobra Rods, CuB Liquid, Cobra Wrap and Cobra Cap are just some of the products in the range. If we look at combining these products for protecting and treating affected areas, this system maximises efficacy and extends the life of wood pole assets.



### Cobra Rods

- Internal Co-Biocidal Diffusible Rod for remedial and preventative treatment of timber utility poles and other wood structures
- Boron and Copper complex, raw ingredients fused into an amorphous glass rod
- Product is hydrophillic and will seek out moisture
- Suitable for treatment of Basidiomycetes (Brown and White rots) and Ascomycetes (soft rot fungi)
- Safe chemical profile requiring minimal PPE
- Contact TEN for information on load rate calculators for prevention and remedial treatment

### Cobra Wrap

- External Pole wrap with hydrophobic pads that are immersed in Copper Napthenate (CuNap) solution
- Acts as a physical barrier to the soil and provides the elemental treatment of copper to the face of the pole impeding soft rot
- Long lasting plastic wrap with rechargeable pads, offering a long lasting, low cost external treatment solution
- Available option: Tough wearing tape applied in exposed areas to provide protection for the wrap against power garden tools

### **CuB Liquid**

- Copper-borate water based liquid preservative made from the glass rod
- Contains no harmful VOC's
- Shock treatment designed to be applied to poles exhibiting active rot
- Ideal for dry environments where very little moisture content is available for rod activation
- Ideal for above ground applications
- Available option: CuB liquid applicator
- Use in combination with Cobra Rods for effective remedial treatment

### Cobra Cap

- Protection against rot at the pole top
- Includes 2 x Cobra rods for treatment
- Easy to install
- Easy to replace treatment when required
- Hard durable long lasting plastic











# LINE MATERIALS CONTENTS

# Fire Mesh - Genics


Genics fire mesh is a protective barrier designed to protect wood structures from burning and minimise scorching!



### Fire Mesh


#### Part No. 53076

- Made up of an intumescent grid that is coated with a durable double layered intumescent polymer
- Fire mesh is breathable and allows the pole to maintain its homeostatic state
- The fibreglass mesh substrate is extremely light weight and durable and can be applied to new poles before transport
- Favourable environmental and safety profile, animal safe, there is no leaching of chemicals and it is safe to handle
- Heavily tested to the proposed ASTM Wood Pole Fire Test Standard
- Accelerated weathering testing to determine UV performance
- Intertek tested and listed
- Work practice available (included with all purchases) for easy installation
- In stock at TEN



Patch

Fire Mesh Roll





Part No.	No. Description	
53076	Fire Mesh Roll	0.9 x 15m
52170	Fire Mesh Patch	15 x 15cm



For a detailed presentation on how fire mesh can prevent pole and power loss in a bushfire event, contact TEN



PREVENT FIRE DAMAGE AND KEEP ALL OF YOUR WOOD ASSETS PROTECTED WITH FIRE MESH PATENTED FIRE PROTECTION SYSTEM



CONTENTS








Insulator Support



Pole Top Reinforcement - Vertical



Cross Arm Reinforcement



Addressing CTG and CTS issues

tengroup.com.au

# **Pole Life Systems**

# Strong, Lightweight Material

Pole Life Systems are specifically designed for pole top restoration creating "pole prosthetics", the first asset life extension products for the industry. Pole Life Systems is a lightweight, non-conductive, fire retardant, low cost and structurally sound system that reinforces wood pole tops.

### **Features and Benefits**

- Poly Fibre Resin Composite (PFRC)
  material that is strong, lightweight and
  durable with integrated UV protection, fire
  retardancy and immunity to rot, corrosion
  and insects.
- Integral fabric surfacing veil
- Resin-rich barrier

### **Insulator Support**

- Reinforces and supports horizontal mounted insulators
- Use in conjunction with Vertical support or stand alone
- Simple to install

### **Cross Arm Reinforcement**

- Simple and extremely sturdy crossarm pole top support system
- Provides structural reinforcement to degraded wood poles with cross-arms
- Suits timber, steel or fibreglass cross arms
- Flanges to support the cross arm
- Custom applications also available

# Cross Arm Extension

- Bracket lifts the cross arm from the original height, up to 450mm higher
- Perfect for Conductor-to-Ground (CTG) and Conductor-to-Structure (CTS) issues
- The CA50 provides a new vertical height clearance without needing to change the pole

- High performing compressive strength of 2,273kg
- Long-term weather and UV resistance
- Retention of properties for decades
- Protection from surface erosion and abrasion vs. painted coatings

# Pole Top Reinforcement - Vertical

- Easily installed system that lowers the structural attachment point in all decayed pole tops
- Maintains conductors in their current position
- Can be used for any wood pole damage caused by deterioration, cracking or storm damage
- Two sizes cover LV and HV poles
- Installed for a fraction of the cost of pole replacement
- System requires Insulator supports and backing plate
- Also available for pole top pin reinforcement
- Custom applications also available

Pole Life Systems have over 40 years of construction and utility engineering design experience and hold 11 patents on pole restoration solutions.

Contact TEN for more information on the Pole Life System range.

Part No.	Description	Dimensions L x W (mm)	Material	Average Tensile Strength Exceeds (MPa)	Average Flexural Strength Exceeds (MPa)	Weight (kg)
CA26	Cross-Arm Extension	660 x 432				10.0
IS20	Insulator support Bracket, composite, 508mm, PLS	509 x 127	Composite 579		1.0	
VR30	Pole Top reinforcement, vertical	762 x 140		579	979	3.0
VR48	Pole Top reinforcement, vertical	1219 x 140				4.9
CPF5	Channel plate, flat, suit new hardware		Gal Steel	-	-	0.3
CPR5	Channel plate, recessed, suit existing hardware	76 x 127		-	-	0.34





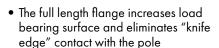


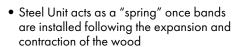
# LINE MATERIALS CONTENTS

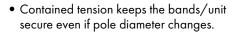
# **Laminated Wood Systems Pole Enforcer by LWS**

The patented PoleEnforcer® proves that "all steel is NOT created equal"

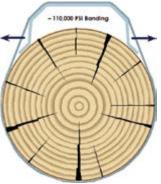
The PoleEnforcer's patented design ensures positive contact with the pole below the groundline - thus bridging the decayed area and transferring the load to the pole butt - that is TRUE POLE REINFORCEMENT. Other reinforcement systems in the market can be considered "pole stubs" and not true reinforcement systems.

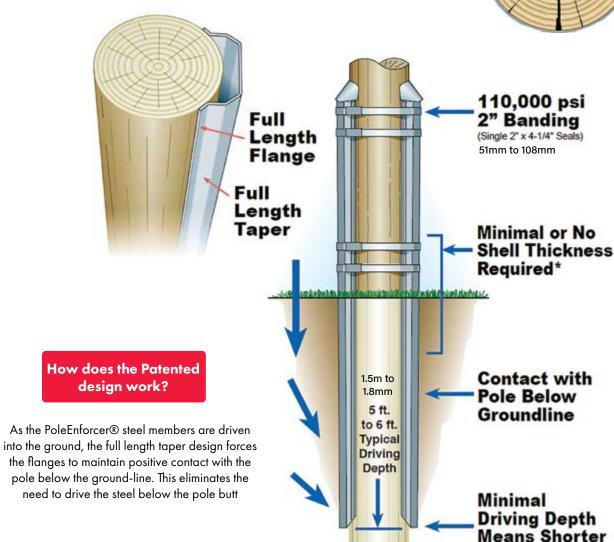














Steel

### CONTENTS

# **GREENJACKET®**







#### **How We Work**

When we set out to create an innovative solution to preventing animal outages, we knew the product was only part of the puzzle. We also needed to create a process that would allow us to assess needs, identify risks and create a complete engineered solution for preventing animal outages.

### **Understanding Your Needs**

### **Step 1. Budgetary Assessment**

Our needs assessment begins even before a site visit, with a thorough review of site/single line drawings, customer photos, and historical station data. With this information in hand, we can assess which equipment is vulnerable to animal or bird contact. We can also inform you right away whether Greenjacket will meet your needs and create a preliminary budget. This takes approximately 2 weeks to complete depending on the size of the station and coverage required.



### Step 2. On-Site Assessment/Desktop evaluation based on diagram and photos

We then send our expert assessors to undertake a comprehensive site inspection to finalize what level of coverage you require. We then use our patent-pending 3D Photogrammetry process to retrieve accurate measurements of your equipment and create a detailed Site Protection Plan and quote. The entire assessment process – from site inspection to the creation of a Site Protection Plan – takes, on average, two weeks to complete.





Once you've agreed to proceed, we get to work manufacturing your Greenjacket covers. Utilizing the images taken with our 3D Photogrammetry process, we use 3D CAD software to create design and shop drawings that can be used to build custom molds. We utilize a patented fabrication process and a high-performance polyurethane material that allows for flexible strength and durability. All Greenjacket covers are built to withstand a variety of weather conditions and to be UV resistant. On average, orders are processed, manufactured and delivered in four to six weeks, although rush orders are possible.



### **Getting Your Solution in Place**

### Step 4. Installation

When the custom Greenjacket covers are ready, they are shipped directly to your site with easy-to-follow instructions. We will work with you to provide training and tools to your installation crew and provide supervision of the installation. Or, we will conduct the entire installation with our crew while adhering to your site access, supervision, and work method guidelines. The choice is yours.



Our patent-pending "hot" installation tools make Greenjacket easy to install, even on energized equipment. We provide you with information on how to operate and maintain your Greenjacket covers, so you get the most from your investment. Greenjacket keeps all equipment and cover dimensions on file, so that we can fill future orders and respond quickly to requests. We also offer a comprehensive warranty that ensures you get peace of mind with your protection from animal-caused outages.

\*The information given above is representative data obtained from tests commissioned by Greenjacket.

Although the data is, to Greenjacket's knowledge, reliable, Greenjacket cannot assume any liability relate to the data provided, or to decisions made based on the data provided.



# LINE MATERIALS CONTENTS

### **Product Specifications**

Greenjacket protective covers are manufactured of a polyurethane flexible material with high dielectric strength and durability. Typical specifications are as follows\*:

#### **Colour:**

Green Standard



### **Test Properties:**

Tensile Strength	A CTAA D. 410	2000 psi (13.8MPa)		
Elongation at Break	ASTM D-412	75%		
Tear Strength		270 pli (47N/mm)		
Taber Abrasion	ASTM D-1004	<2 mg loss, 1000 cycles CS-17 wheel, 1 kg load		
Hardness		44 shore D, 97 shore A		
Dielectric Strength	ASTM D-149	609 V/mil (product is a minimum of 100 mils thick, with ideal thickness of 125 mils)		



### **Properties After 1000 hr. Accelerated Weathering:**

Tensile Strength	ACTAA D. 410	1400psi (9.6 MPa)		
Elongation at Break	ASTM D-412	60%		
Dielectric Strength	ASTM D-149	Unchanged after 1000 hours of accelerated weathering		



Maximum Recommended Service Temperature for Continuous Use:	125°C (260°F)
Maximum Service Temperature for Short-Duration Temperature Elevation (a few minutes):	200°C (390°F)
Melting Point:	205°C (400°F)



### **UV Rating:**

Test samples were placed in an ultraviolet light aging chamber per the requirements of ASTM D-4329. In typical conditions, a rating of 25 years longevity was determined.

### FR Testing:

Greenjacket is classified V-O as per the criteria laid out in IEC 60695-11-10 Test Method B.



### Why Greenjacket is Unique

- 1. It is the only industry comprehensive product line designed for energized installation.
- 2. It is custom designed to precisely fit each piece of equipment "It Fits"
- 3. It is offered as part of a service where site plans are made to identify what exactly is needed for coverage.


<sup>\*</sup>The information given above is representative data obtained from tests commissioned by Greenjacket. Although the data is, to Greenjacket's knowledge, reliable, Greenjacket cannot assume any liability relate to the data provided, or to decisions made based on the data provided.





# RELIAGUARD'

# **Reliaguard Wildlife Mitigation Products**







# **Lightning Arrestor Guard**

Part No.	Description	Height (mm)	Dia. (mm)	Base Port (mm)	Pack size (MOQ)
LA-13002	Lightning Arrestor - Multi Port	120.6	127	58.4	24













- Manufactured with a superior closure design to ensure the bushing covers stay where they are installed
- Covers can accommodate conductor exiting at various angles
- Manufactured from a proprietary material known as Reliatanium™
- Reliatanium achieves a V-O flammability classification, the highest rating for the UL 94 test standard

Part No.	Description	Height (mm)	Dia. (mm)	Base Port (mm)	Pack size (MOQ)
BC-14991	#4 Bushing Guard w/loop latch	114.8	111.8		
BC-16003	#5 Bushing Guard - small base 45.7mm			45.7	
BC-16005	#5 Bushing Guard - mesh - small base 45.7mm	142.2 127			24
BC-15010	#5 Bushing Guard - solid 57.2mm base			37.2	
BC-15008	#5 Bushing Guard - mesh - 57.2mm base				
BC-15997	#5 Bushing Guard - solid - 71.1 mm base				
BC-15999	#5 Bushing Guard - mesh - 71.1mm base			71.1	
BC-15028	#7 Bushing Guard	201	210	88.9	4
BC-15030	#7 Mesh Bushing Guard	381	210	88.9	6



### **Bushing Guards - Medium**

- Secure closure and latch designs ensure guards stay in place. Push pins for extra security are standard
- Accommodates conductors exiting at various angles
- Hot stick installation option available
- Manufactured from a proprietary material known as Reliatanium™
- Reliatanium achieves a V-O flammability classification, the highest rating for the UL 94 test standard



Part No.	Description	Height (mm)	Dia. (mm)	Base Port (mm)	Pack size (MOQ)
BC-14992	#4 Solid Bushing Guard w/loop latch	264.2	111.8	48.3	
BC-16006	#5 Bushing Guard - small base			45.7	
BC-16008	#5 Bushing Guard - mesh - small base			45.7	
BC-15011	#5 Bushing Guard - 57.2mm base	205.7	127	57.2	24
BC-15013	#5 Bushing Guard - mesh - 57.2mm base	203.7	127	37.2	
BC-16201	#5 Bushing Guard - solid - 71.1 mm base			<i>7</i> 1.1	
BC-16203	#5 Bushing Guard - mesh - 71.1 mm base				
BC-15021	#7 Bushing Guard	299.7	177.8	63.5	24
BC-15023	#7 Mesh Bushing Guard	299.7	1/7.0	8 63.5	24
BC-15031	#8 Bushing Guard	452.1	203.2	00.0	
BC-15033	#8 Mesh Bushing Guard	452.1	203.2	88.9	
BC-15041	#10 Bushing Guard	500.0	244.7	117.0	6
BC-15043	#10 Mesh Bushing Guard	502.9	266.7	116.8	



### **Universal Regulator Kit**

- Adjustable design to accommodate a wide variety of shunt arresters and connection angles
- Overlapping design to ensure there are no gaps in coverage
- One box solution all parts needed to protect one single phase regulator

Part No.	Description	Height (mm)	Width (mm)	Depth (mm)	Pack size (MOQ)
RK-11101K	Universal Regulator Kit	330.2	254	177.8	1

### CONTENTS







# **Voltage Regulator Kit - Siemens & Cooper**

- Reliaguard Regulator Guards have an overlapping design to ensure there are no gaps in coverage
- Reliaguard® Regulator Guards offer complete coverage of energized components including series arresters and brackets, bushing terminals, and wire connectors
- Designed for Siemens & Cooper
- Manufactured from a proprietary material known as Reliatanium™
- Reliatanium achieves a V-0 flammability classification the highest rating for the UL 94 test standard

Part No.	Description	Height (mm)	Dia. (mm)	Base Port (mm)	Pack size (MOQ)
RK-11021K	Voltage Regulator Kits - Siemens S4001	259	196.9	66.8	1
RK-11023K	Voltage Regulator Kits - Siemens Retro <sup>1</sup>				Į.
RK-11001K	Voltage Regulator Kits - Cooper C400 <sup>3</sup>	304.8	160	69.9	1
RK-11002K	Voltage Regulator Kits - Cooper C500 <sup>2</sup>	368.3	247.7	88.9	1

<sup>&</sup>lt;sup>1</sup> Regulator Kits include (2) Bushings and (2) 4ft pieces of 0.75" GreyEEL conductor cover and (1) EEL Slider tool \$400 - (2016-Current and 187-374 kVa) \$400 Retro - (before 2016 and 219-489 Amp) \$C400 - (50-400 Amp)\$

### **Perch Preventer**

- Discourages both perching and nesting
- Can be extended to any lengths
- Can be mounted to many different types of surfaces
- Made from Reliatanium IEEE 1656, FR, UV Stable
- Excellent Electrical Properties
- Stackable for easy storage

Part No.	Description	Height (mm)	Width (mm)	Depth (mm)	Pack size (MOQ)
PP-10010	Perch Preventer	180.3	831.8	190.5	6

### **K-Line Clamp Top Insulator Guard**

- The Reliaguard Clamp-Top Insulator Guard accommodates the K-Line Insulator
- When used with conductor cover the Reliaguard K-line Clamp-Top Insulator Guard provides complete coverage
- Manufactured from a proprietary material known as Reliatanium<sup>TM</sup>
- Reliatanium achieves a V-0 flammability classification, the highest rating for the UL 94 test standard

Part No.	Description	Height (mm)	Dia. (mm)	Base Port (mm)	Pack size (MOQ)
PI-12002	K-Line Clamp Top Insulator Guard	177.8	136.4	47.8	12

### Cable Terminator Guards

- Reliaguard Terminator Guards can accommodate a wide variety of conductor diameters
- Complete coverage of the bolted connection and compression cable connector
- Manufactured from a proprietary material known as Reliatanium<sup>TM</sup>





 Reliatanium achieves a V-0 flammability classification, the highest rating for the UL 94 test standard

Part No.	Description	Height (mm)	Dia. (mm)	Base Port (mm)	Pack size (MOQ)
TC-14030	Terminator XL	549.1	156.5	66.8	10
TC-14101	Terminator 90 Degree Guard	176.8	80.3	38.1	12

<sup>&</sup>lt;sup>2</sup> Regulator Kit includes 2 bushing covers and 2 arrester bracket covers; fits Cooper Regulator - 500 Amp)

<sup>&</sup>lt;sup>3</sup> Regulator Kit includes 2 bushing covers and 2 arrester bracket covers; fits Cooper Regulators - 50 Amp to 400 Amp) NOTE: Arrester bracket variations are possible, please contact TEN for further information.





CONTENTS





- Accommodate a wide range of wire sizes and configurations
- Guards can be adapted to fit various insulator neck types for volume orders

•	Manufactured from a proprietary materia
	known as Reliatanium <sup>TM</sup>

 Reliatanium achieves a V-O flammability classification, the highest rating for the UL 94 test standard



Part No.	Description	Height (mm)	Dia. (mm)	Additional Dimension (mm)	Pack size (MOQ)	
PI-12001	Tie Top Insulator Guard - K - 4.003*		146	101.6		
PI-12003	Tie Top Insulator Guard - C - 2.253*	82.5		57.15	12	
PI-12004	Tie Top Insulator Guard - F - 2.873*	82.3		72.90	IZ	
PI-12005	Tie Top Insulator Guard - J - 3.503*			88.90		



### **Cross Arm Guard**

- Cross Arm Guards effectively enclose steel cross arms and are designed to ensure long-term retention
- The push fasteners included with each guard provide a reliable method of protecting guards from being inadvertently opened and dislodged



- Manufactured from a proprietary material known as Reliatanium TM
- Reliatanium achieves a V-O flammability classification, the highest rating for the UL 94 test standard

Part No.	Description	Height (mm)	Width (mm)	Length (mm)	Pack size (MOQ)
BB-30520-S	Cross arm 3x3	76.2	107	508	12
BB-50520-S	Cross arm 5x5	127	127		



# Reliawrap™ Premium Grade Pole Wrap

- ReliaWrap is fastened with nails or screws
- ReliaWrap will not rip or tear
- Packaged in 12 pre-cut sheets of 36"x36" and 36"x48" or 30"x100' rolls

Part No. Description		Description
	RW-30100	ReliaWrap - 762 x 2540mm
	RW-36036	ReliaWrap - 914.4 x 914.4mm
	RW-36048	ReliaWrap - 914.4 x 1219.2mm



# Pipe Bus and Angle Bus Guards

- Pipe Bus and Angle Bus Guards are available in multiple lengths and dimensions
- Guards are clamshell design for easy opening by hand
- Easy coupling of mated connections
- Push through pins are provided to easily install the
- Pipe Bus and Angle Bus Guards by hand
- Retention of the guard once applied is a critical design feature to be considered



Part No.	Description	Dia. (mm)	Length (mm)	Pack size (MOQ)
BB-20045-R	Pipe Bus Guard - 50.8mm	50.8		
BB-25045-R	Pipe Bus Guard - 63.5mm	63.5	1143	6
BB-40045-R	Pipe Bus Guard - 101.6mm	101.6		
BB-45045-R	Pipe Bus Guard - 114.3mm	114.3		
SS-10001	T-Shape Bus Guard	190.5	558.8	
SS-20001	L-Shape Bus Guard	177.8	355.6	
BB-35045-L	L Angle Bus Guard - 88.9mm	88.9	1308.1	



# RELIAGUARD'





- Reliaguard® Protection Discs are designed to stay in place. Retention of the cover once applied is a critical design feature to be considered.
- Protection discs are a 2-piece adjustable size product
- Easy to install, the Protection Disc is supplied with push through pins to secure the disc for the required diameter of the center opening
- Fits a wide range of insulators

Part No.	Description	Outside Dia. (mm)	Inside Dia. (mm)	Width (mm)	Pack size (MOQ)
PD-0415F	Protection Disc - 101.6mm ID Max - 381 mm OD Flat	558.8	63.5-101.6	3.2	12
PD-0522F	Protection Disc - 127mm ID Max - 558mm OD Flat	406.4	63.5-127		



### Wildlife Hot Stick Disc

- Simple, one-step energized installation or removal
- No assembly required, reusable
- Easily field trimmed to suit a wide range of insulator/bushing diameters



Part No.	Description	Outside Dia. (mm)	Inside Dia. (mm)	Width (mm)	Pack size (MOQ)
PD-0624	Wildlife Hot Stick Disc - 609.6mm	609.6	63.5-152.4	12.7	8
PD-0620	Wildlife Hot Stick Disc - 508mm	508			
PD-0616	Wildlife Hot Stick Disc - 406.4mm	406.4			12

# Honeywell



# Wildlife Conductor Cover

# **Stinger Covers - Salisbury**

### **Part No. Various**

Stinger Covers protect against phase to phase and phase to earth wildlife contacts. The stinger cover can be installed over wire without the need to disconnect the lead wire from the bushing. Available in three diameters, it is easily cut in the field to the needed length.

Stinger covers are track resistant and made from Ozone and UV resistant SALCOR® elastomer in a grey color. The covers are proven to provide years of reliable service either independently or when used with bushing covers.

	Material	I.D. Total Length (mm)	Total Length		Flashove		Wt (kg)
Part No.			Quantity	Phase to Earth	Phase to Phase		
58-100SC		15.9	30.5	1 x 30.5m	12.5	22	20.5
34-25SC	EPDM	19.05	15.0	2 x 7.5m	14.9	26	10.0
34-12SC-ES		19.05	14.8	4 x 3.7m	14.9	26	10.0
38-50SC-ES		9.5	15.3	1 x 15.3m	10.5	18	4.3
34-25SCS-ES	Silicon	19.5	25	1 x 25m	20	35	7.0

Other sizes in EPDM and Silicon available. Contact TEN for further information.



### 'GreyEEL' - Reliaguard

### Prevent animal and bird related outages

Protecting conductors is an essential component in conjunction with effective guards to prevent animal and bird caused outages. Reliaguard's GreyEEL Conductor Cover helps prevent contacts by eliminating gaps in coverage. The product's improved protection is achieved with a significantly overlapped seam design and material memory technology that supports exceptional closure performance.

- Silicone rubber tubing that is highly flexible and makes application easy
- Will not burn or drip
- Does not require further de-rating of conductors as it has been proven to aid in dissipating heat from cables rather than trapping it once applied.

Part No.	Conductor Size Range (mm)	Length (m per box)	EEL Slider	
EEL-02503750-50-Y	5.1 - 9.4			
EEL-03750500-50-Y	9.5 - 12.6			
EEL-05000750-50-Y	12.7 - 18.9	15	Included with Grey EEL	
EEL-07501000-50-Y	19 - 25.4		Not sold separately	
EEL-10001250-50-Y	25.5 - 32.9			
EEL-12501500-50-Y	33 - 36.8			
EEL-15001750-25-Y	38.1 - 44.4	7.5	Included with Grey EEL	
EEL-17502000-25-Y	45.7 - 50.8	7.5	Not sold separately	

### The EEL Slider

- With the EEL Slider<sup>TM</sup>, GreyEEL<sup>TM</sup> Conductor Cover slides onto conductors easily in a matter of seconds
- No fumbling around trying to pry conductor covers open or closing it back together
- The EEL Slider is made from a dielectric material



Included with Grey EEL Not sold separately



### **UPR Pole Repair - Polywater**

### **Part No. UPR Series**

Polywater® UPR™ Utility Pole Repair makes it easy to repair pole damage such as decay and splits. The two-part formula is mixed quickly and injected into the hole through the 250mm mixing nozzle.

The UPR<sup>TM</sup> Pole Repair resin and hardener were specially formulated to expand in the pole cavity rather than to just fill. Because UPR<sup>TM</sup> Pole Repair expands in the hole, it easily fills irregularly shaped cavities for solid integration with the wood. This creates superior adhesion to the wood grain compared to non-expanding products. The exothermic reaction creates an environment that reduces the presence of bacteria.

- EXPANDS Completely fills irregularly shaped cavities
- ADHERES Solidly integrates with surrounding wood
- QUICK Two-part formula mixes in nozzle when applied

UPR™ Pole Repair comes in two types.

- 1. "PR" is a liquid formula that flows around wood block fillers to save material.
- 2. "NF" is a quick-gelling version that will not leak or drip out of wood cracks or holes.

Part No.	Kit Includes
UPR-PRKIT12	12 - 250-ml UPR™ Pole Repair cartridges, 16 mixing nozzles, 18 green-treated wood blocks, 1 roll of stretch wrap, 4 pair of gloves, Instructions
UPR-NFKIT12	12 - 250-m UPR™ "NO FLOW" Pole Repair cartridges, 18 mixing nozzles, 1 roll of stretch wrap, 3 pair of gloves, Instructions
TOOL-250	High Ratio Caulking Gun







SCAN or CLICK the QR Code to download a copy of their catalogue



















# **Conduit / Duct Sealant Systems**

### **AFT Sealant System - Polywater**

Polywater® AFT closed-cell sealant provides 3.0m of water-blocking performance in electrical and telecommunication environments. The two-part, closed-cell AFT Sealant is durable and easy to install. AFT has excellent adhesion to a variety of conduits. AFT seals conduits with quicker installation and higher performance compared to duct putty or single-part insulating hardware store foams. The two-part aerosol foam seals any size void and cures without exposure to air. AFT expands and cures to a rigid, closed-cell structure in minutes.

AFT creates an airtight, watertight seal. AFT can be used to seal service entrances, conduit, innerducts, inverters and combiners for solar installations, and riser poles for the electrical grid. AFT protects against insects, rodents, moisture, dust, and gases. The package is reusable, and the fire-retardant seal is self-extinguishing.

### Polywater™ AFT Features

- Quick Installation: 2-minute application time or less.
- Multiple-Use Can: Creates numerous seals in all types of ducts.
- Reliable: Holds 10 feet of continuous water head pressure.
- Durable: Withstands cold temperature applications.
- Removable: Product can easily be removed to replace cable.

Cable Compatibility: AFT two-part foam sealant is compatible with common cable jacket materials. It does not change physical or electrical properties of cable, based on tensile/elongation and volume resistivity testing. The cured foam is an inert solid that does not affect cable components.

**Approvals:** AFT is a UL recognised component and passed UL94 with a Class HBF fire retardant rating.

Cure Rate: AFT two-part foam sealant can be used at temperatures down to 7°C (45°F). At lower temperatures the reaction slows, but the sealant will completely foam and cure with time. AFT foam expands two times its volume as it is dispensed. Full expansion is complete in under 2 minutes at 21°C (70°F). It will take 3 to 5 minutes to be tack free. During this time do not move cables or touch foam.

For sealing conduits and risers from moisture, gases and vermin





To Watch the AFT Application Video SCAN or CLICK the QR-Code

Part No.	Description
AFT-16	1 x 16oz (473ml) can - 2 actuators per
AFT-16P4	4 x 16oz (473ml) can - 2 actuators per
AFT-SAE10	10 pack of actuators with STANDARD extension tube
AFT-FAE10	10 pack of actuators with FLEXIBLE extension tube









To Watch the FST Application Video SCAN or CLICK the QR-Code







# LINE MATERIALS CONTENTS

### **FST Sealing System - Polywater**

FST<sup>TM</sup> Duct Seal is a "closed cell foam", with high density properties, this keeps water, acids, greases, gases, insects and rodents out of the conduit.

The foam has good wetting and adhesion to metals, plastics, and concrete.

- FST Duct Sealant<sup>TM</sup> has 98% closed-cell content for increased strength and resiliency
- FST Duct Sealan<sup>TM</sup> resists 6.7m of water-head pressure
- FST Duct Sealan<sup>TM</sup> is compatible with cable and duct materials
- FST Duct Sealan™ is chemically resistant to gasoline, oils, dilute acids and bases, and most unsaturated hydrocarbons
- Prevents the passage of gas; does not sag; will not dry out; and is re-alterable
- Quick: Foam expands and cures quickly even when water is present
- Multi-Use: Packages are resealable

### FST-250KIT1 Duct Sealant - Polywater

### Part No. FST-250KIT1

FST™ Quick setting Duct Sealant in a 2 part 250ml field ready cartridge kit. Recommended for conduits 50 to 200mm

Part No.	Kit Includes
FST-250KIT1	1 x 240g two-part Foam Sealant caulking tube style with resealing cap 3 x Mixing nozzles, 4 x 600m Foam damming strips 1 x Position rod, 1 x Pre-treating wipe, Instruction Sheet



### FSTBP™ Duct Sealant Burst Pack - Polywater

### Part No. FSTBP-200KIT1

FSTBP Duct Sealant comes in an easy to use, self-dispensing burst pack. Ideal for the protection of conduits 125mm to 200mm.

Part No.	Kit Includes
FSTBP-200KIT1	1 x FSTBP-200KIT1-200 Burst Pack 1x Pair of gloves, 1 x Sanding cloth 4 x Foam Strips, 1 x Prep. Wipes, 1 x Instructions

### **FST MINI Duct Sealant - Polywater**

### Part No. Various

### **Effectively Seals Small Conduits and Inner-ducts**

Polywater® FST™ MINI is 50ml field ready kit.

Recommended for small conduits 20 to 50mm.

Part No. **Description** 1 x 50ml FST Cartridge, 2 x Mixing Nozzles, 6 x Foam Discs **FST-MINI** 1x Pair of gloves, 1 x Instructions TOOL-50-11 **Application Tool** 

Mixing Nozzle







# **Transformer Leak Repair - Polywater** PowerPatch™ Leak Repair Kit

### Part No. EPCT Series

The PowerPatch® Sealant is provided in a kit containing the surface preparation and patching materials necessary to repair leaks in oil filled transformers, SF6 Gas, sealing lead-sheathed cables, potheads and other oil-filled electrical equipment.



- Quick plugging action -A fast-cure putty that stops oil
- Permanent seal A 2-part paste overcoat forms a permanent seal
- Durable Finished seal is impervious to water, oil and weather
- Fast System can plug and seal active leaks in minutes
- Saves money Faster than welding. Transformer may stay in service
- Simple Eliminates "bagging" or removal from field and unexpected
- Convenient Kit contains all materials needed to fix leak while in the field



Repair active leaks







Non-conductive with a dielectric strength of 43kV (ASTM D149)



Part No. EPCT-250KIT1

Part No.	Kit Includes
EPCT-KIT1	2 x PowerPatch® 2-Part 50ml Cartridges with 4 static mixers 2 x Putty sticks , 8 x Type TR™ cleaning and preparation wipes 1 x 600mm sandpaper strip, 4 x application sticks, and instructions
EPCT-KIT1-G	Kit As Above (EPCT-KIT1) + Application Gun (TOOL-50-11)
TOOL-50-11	Application Gun only. Suits Powerpatch EPCT-KIT1 and Mini FST
EPCT-250KIT1 (Large Format)	1 x PowerPatch® 2-Part 250ml Cartridge with 3 x static mixers 2 x Putty sticks, 8 x Type TR™ cleaning and preparation wipes 1 x 600mm sandpaper strip, 3 x application sticks, 1 x instruction sheet
EPCT-250KITB12 (Large Format)	12 x PowerPatch® 2-Part 250ml Cartridge with 12 x static mixers 24 x Nitrile Gloves, 1 x 600mm sandpaper strip 12 x application sticks, 1 x instruction sheet

### SIMPLE TO APPLY

Use the PowerPatch® System's putty stick to block oil and SF6 leaks.

Then make a permanent patch with the fast cure, 2-part paste overcoat. Ensure optimal mix and performance with pre-measured packaging. It is non-conductive and has a dielectric strength of 43KV (ASTM D149).

Fixes leaks fast. At 21 °C, the putty and sealant harden in about 10 minutes.

The finished patch is resistant to transformer oil and SF6 and has held oil pressures in excess of 100 psi. Product is able to be stored and reused multiple times please refer to the SDS for shelf life information. Preparation is extremely important, and the kit provides everything needed to do the job, although in instances of excessive oil leakage or dirt accumulation, separate scrubbing rags such as Grime-Away<sup>TM</sup> Cleaning Wipes are helpful.

Contact TEN for advice on your leaking equipment

Application Tool: TOOL-50-11

**Ideal for: Transformers SF6 Gas Equipment** Oil-filled equipment Potheads (UG-HO)

















# Cleaning wipes - Polywater Silicon Treated Wiping Cloth

- Deposits a water repellent film while removing dust and dirt particles from the surface of hot sticks and insulated tool handles
- The 460mm x 460mm cotton cloth is an open-type weave specially selected for removing foreign material from the surface of insulated tools and has bound edges to eliminate fraying which extends the life of the cloth
- The cloth is packaged in a sealed plastic bag with instructions for compliance with OSHA regulations for cleaning and inspection of live line tools
- Regular use of the silicone treated cloth will add to the life and safety of the tools
- For added safety and increased life of live line tools

Part No.	Description	Wt (kg)
10-090	460 x 460mm Silicone Treated Wiping Cloth	0.05

### **Boom Cleaner Wipes**

- Convenient, pre-saturated, lint-free wipes in two sizes
- Large and durable for maximum surface coverage
- Won't remove or adversely affect gel coat & prevents "build-up" over time
- Powerful cleaner removes grease, dirt, tar, and grime
- Removes road and sea spray salts (salt water is more conductive)
- Water soluble for easy water rinsing
- Designed for one time use and easy disposal
- Meets OSHA Maintenance Reg CFR 29 Part 1910

Part No.	Description	Pack
B-1	Individually saturated 610 x 610mm wipe in sealed foil	1
B-D72	Dispenser with 72 wipes	72

### **Hot Stick Cleaner and Water Repellent Wipe**

- Convenient, pre-saturated, lint-free wipe
- Dual action cleans and applies water repellent
- Does not remove or adversely affect gloss coat
- Evaporates quickly
- No "build-up" over time

- Removes grease, dirt, and grime
- Prevents continuous water film on stick in wet weather
- Designed for one time use and easy disposal
- Meets IEEE maintenance recommendations (Std #978)

Part No.	Description	Pack
<b>S-1</b>	Pre-saturated lint-free 600mm² wipe in sealed foil (Single Pack)	1
S-1-K	Pre-saturated lint-free 600mm² wipe in sealed foil (Box of 144)	144

# Silicone Wiping Cloths - Disposable

- 50 wipes in a heavy duty cardboard dispenser box that can be installed on a wall or post in a convenient location to the line trucks, each are individually packaged
- Leaves a silicone moisture barrier which enables water to bead up.
   This eliminates the blanket effect when using hot sticks in wet conditions.
- Excellent for daily wiping of your hot sticks prior to use
- Removes contaminates such as dirt, oils, creosote, and other undesirable matter
- Environmentally safe, the used wipes can be disposed of in normal waste containers

Part No.	Description	Pack
10-188	Hot Stick Wipes - box	50
10-188-1	Hot Stick Wipe - individual	1



# **NOTES**



# **NOTES**

### **QUEENSLAND**

2B, 605 Zillmere Road ZILLMERE 4034

P +61 7 3212 8999

W www.tengroup.com.au

E salesqld@tengroup.com.au

### **TEN HIRE**

2B, 605 Zillmere Road ZILLMERE 4034

P +61 7 3212 8999

W www.tenhire.com.au

hire@tengroup.com.au

### **NEW SOUTH WALES**

Suite F2, Level 1 152-156 Pacific Highway TUGGERAH NSW 2259

P +61 417 631 443

E salesnsw@tengroup.com.au

### **VICTORIA**

Unit 16, 191-195 Greens Road, DANDENONG STH VIC 3175

P +61 3 9793 1622

E salesvic@tengroup.com.au

### **WESTERN AUSTRALIA**

4/15 Baile Road CANNING VALE WA 6155

P +61 8 9455 5574

E saleswa@tengroup.com.au

# TASMANIA | STH AUSTRALIA

Unit 19, 15 Stanton Place CAMBRIDGE TAS 7170

P +61 499 996 441

E salestas@tengroup.com.au

