


- Earth Sets & Sticks
- LV & HV Temporary Disconnect Switches, Bonds & Clamps
- LV & HV Bonds & Jumpers
- Equipotential Mats
- Earth Rod Drivers
- Stringing (Rolling) Earths



MAIN CONTENTS



EARTHING, JUMPERS & SWITCHES - TABLE OF CONTENTS

Temporary Earth Stake - TEN	G4
Earth Rod Drivers - iTOOLco	G4
HV Switch Assemblies	G5
MV & LV Jumpers and Bonders	G6
LV Jumpers and Bonders	G7
Common LV Jumper Assemblies Common LV Bonder Assemblies	
Jumpers Insulated/Protected - 15-69kV	G8
Jumper Holders - Insulated	G8
Earth Lifting Tool - Hastings	G8
In-line Disconnect Switch Temporary LV	G9
Portable Switch Unit (PSU) - Siemens Siemens Portable Switch for Temporary Isolation Siemens Portable Switch for Temporary Isolation - Cont Order Guide	G10 G11
Portable Earthing Devices (PED) - Overview Storage, Care & Maintenance of PED's Cleaner - Rubber Goods	G12
ORDER FORM - Portable Earthing Device	G13
ORDER FORM - Reference Chart	G14
Equipotential Earth Mats	G15
Earths - Stringing (Rolling)	G16
Discharge Kits	G16
Discharge Stick - Hastings Volt Meter & Discharge Kit AC System DC Link Capacit	





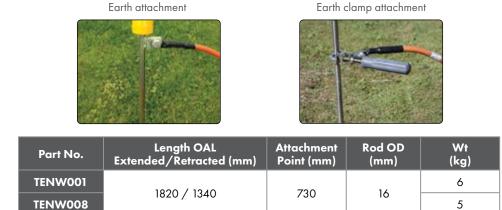
(GRDXL01)

Temporary Earth Stake - TEN

Hand drive the Earth stake for temporary earthing applications.

Features

- Slide hammer drive
- T-Handle lock screw secures sliding shaft for safety, transport and storage (TENW001)
- Non-slip rubber hand grips (TENW001)
- 16mm Stainless steel rod
- Heavy duty top bash cap
- Chiseled tip for easy driving
- Drive rod at a safe working height, minimise risk of back injury
- No pinch points internal hammer design
- 730mm to attachment point



Earth Rod Drivers - iTOOLco

Part No. Various

Safely drive 9.5mm, 12.7mm, 14mm, 16mm and 19mm Earth rods into the ground in under a minute with iTOOLco's Ground Rod Dawg™. Once the rod is driven down far enough the tool can be used to hammer from top to finish the driving.

Features

- Hardened tool steel construction for long life
- Multiple size rods can be driven
- SDS Max driver bit for positive connection and secure driving of rods



Drive the rod down to a comfortable height

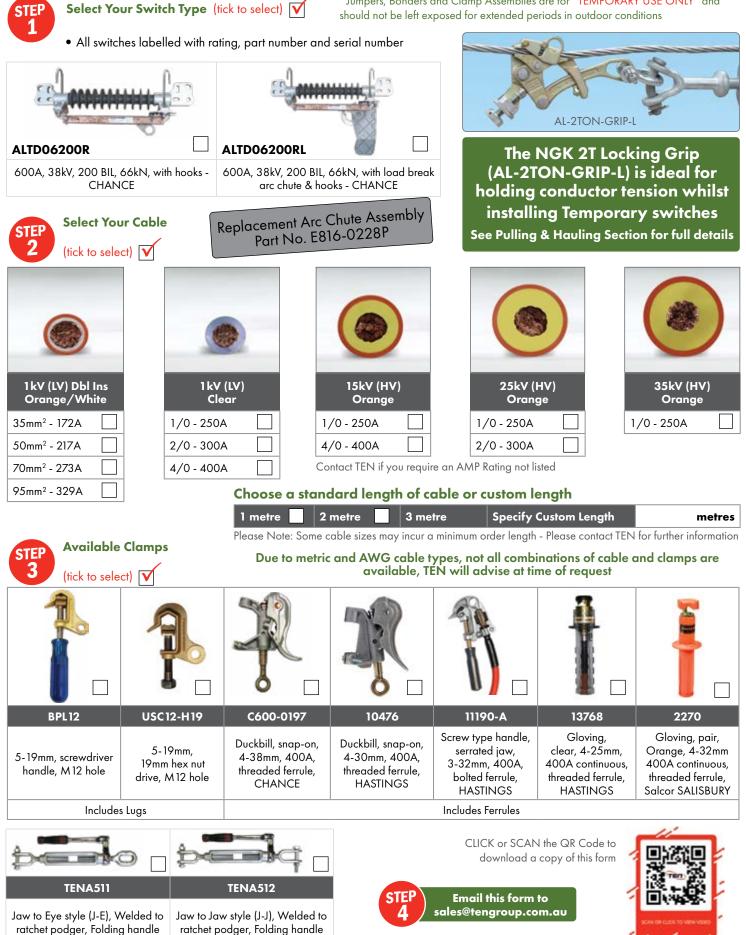



Then complete the driving by hammering from the top

Part No.	Description	Earth Rod Size (mm)	Driver shaft
GRD01	Earth Rod Driver	12.7 to 19	SDS Max
GRDXL34		19	Development
GRDXL01		25	Demo Hammer

HV Switch Assemblies

*Jumpers, Bonders and Clamp Assemblies are for "TEMPORARY USE ONLY" and





*Jumpers, Bonders and Clamp Assemblies are for "TEMPORARY USE ONLY" and should not be left exposed for extended periods in outdoor conditions





SCAN or CLICK to download a copy of this order form

Email this form to sales@tengroup.com.au



Notes

STEF



LV Jumpers and Bonders

Common LV Jumper Assemblies



- Double Insulated LV (0.6/1kV) Cable
- Highly flexible Class 6
- Lugged ends
- 5-19mm Screwdriver Handle Clamps
- 2m length Standard
- Custom lengths on request



Part No.	Cable Type	Description
TENA915	35mm ² Orange Double Insulated	Jumper, LV, 1kV, 172A, 2.0m leads, 2 x 5-19mm Screwdriver handle clamp
TENA302	50mm ² Orange Double Insulated	Jumper, LV, 1kV, 217A, 2.0m leads, 2 x 5-19mm Screwdriver handle clamp
TENA305	70mm ² Orange Double Insulated	Jumper, LV, 1kV, 273A, 2.0m leads, 2 x 5-19mm Screwdriver handle clamp

Common LV Bonder Assemblies



- Double Insulated LV (0.6/1kV) Cable
- Highly flexible Class 6
- Lugged ends
- 4 or 5 x 5-19mm Screwdriver Handle Clamps
- Custom lengths on request



Part No. Cable Type		Description		
TENA701	35mm ² Orange Double Insulated	Bonder, LV, 1kV, 172A, 1.5m leads, 5 x 5mm-19mm Screwdriver handle clamps		
TENA702	70mm ² Orange Double Insulated	Bonder, LV, 1kV, 270A, 1.5m leads, 4 x 5mm-19mm Screwdriver handle clamps		
TENA703	70mm ² Orange Double Insulated	Bonder, LV, 1kV, 270A, 1.5m leads, 5 x 5mm-19mm Screwdriver handle clamps		

*Jumpers, Bonders and Clamp Assemblies are for "TEMPORARY USE ONLY" and should not be left exposed for extended periods in outdoor conditions

Also Available







Jumpers Insulated/Protected - 15-69kV

- 15kV rated cable is encapsulated in a 44mm OD fibreglass tube. The fibreglass tube gives additional insulation and mechanical protection for jumpering switch gear, reclosers and cutting in double dead-ends.
- Cable can be removed for inspection and replacement
- Fibreglass hanger brackets allow clamps to be secured for installation and removal of jumper
- Can be installed on wire sizes from 3mm diameter up to and including 32mm diameter
- Ratings 69kV rating applies to area on fibreglass tube between red bands which are from ends of the tube. 15kV ratings apply outside the red bands. Ratings apply for accidental brush contact only
- Other cable and Tube lengths available. Contact TEN for further information

Part No.	Description	Size AWG (Amps)	Wt (kg)
6752-3	4.26m Cable - 1.8m Tube	2/0 (300)	13.6
6752-7	4.87m Cable - 2.4m Tube	2/0 (300)	14.5

*See Reference Section for further information on AWG



G8

Jumper Holders - Insulated

- Provides a safety point when line-workers install and remove energised jumpers
- Can be use as a jumper extension
- Allows line-worker greater control with all jumpering requirements
- Can be installed with all standard shotgun sticks or rubber gloves

Part No.	art No. Fibreglass Dia Hanger Bar & Length (mm) Dia (mm)		Description	Weight (kg)
S1600-7	32 x 380	12.7	Chance Insulated jumper holder Fibreglass shaft & metal hanger bar	1.0
3477	32 x 305	12.7	Hastings Insulated jumper holder Fibreglass shaft & hanger bar	0.87
3478	32 x 610	12.7	Hastings Insulated jumper holder Fibreglass shaft & hanger bar	1.2

Earth Lifting Tool - Hastings

Part No. 13763

- Easily lift and lower heavy substation earths with this handy tool
- Reduces manual handling risks
- The earth lifting tool is supplied with a large opening coated "C" hook that has a universal sunrise end fitting
- Comes complete with hand-line block, adjustable block clamp and 15m of 9.5mm polypropylene rope
- The hook and block clamp are mounted on an 2.4m fibreglass pole with a male splice on the bottom end to allow additional lengths of extensions to be added as required.

Reduced Manual Handling Issues



Folding

Handle

Ratchet

Podger


EARTHING, JUMPERS & SWITCHES

In-line Disconnect Switch Temporary LV

Part No. TENA103

- Used for Temporary LV switching
- Enclosed switch
- Double Insulation LV 95mm² Cable 1kV
- Max Current 300Amps

- 300mm Isolating link
- Turnbuckle with folding handle ratchet podger
- Sold in sets



ALSO AVAILABLE

Complete range of substation clamps. Contact TEN for further information






Portable Switch Unit (PSU) - Siemens

- All switches labelled with rating, part number and serial number
- Lugs or Threaded Ferrules clamp/cable dependent

CUSTOM lead and clamp assemblies built to your specifications available



Siemens Portable Switch for Temporary Isolation

Part No. 3AX1350-5A-1F

Whilst traditional in-line tension disconnects provide line crews with a way to temporarily isolate a line at non-designated switching locations, however, the lack of a ganged switching capability creates operational inefficiencies due to:

- Restrictions in load breaking capability.
- Restrictions in load pickup.
- The risk of ferro-resonance due to single phase switching operations.
- The additional time to isolate upstream devices prior to operating the in-line disconnect.

Therefore, it is common that a switching sheet may require an additional 20 or more items to remove load or to provide precautionary isolation prior to breaking bridges or opening the in-line disconnect.

Siemens has addressed all these problems by adapting the switching unit of the proven Fusesaver circuit breaker into a pre-configured 3-phase synchronous portable switch kit. The switch units are suitable for in-line tension mounting for simple installation and visible isolation.

Key User Benefits

- Self powered from on board battery.
- No configuration required.
- Reduced day to day operating cost as switching crews can operate from an EWP or ground.
- Reduced potential for operator error during switching procedures with simple one button operation.
- Complete self contained carry case.
- Access live data from the line using the Siemens Connect PC application

Standards

The Siemens Portable Switch is based on the Fusesaver Circuit Breaker that has been type tested to the applicable requirements of IEC 62271-100.

Kit Details - Part No. 3AX1350-5A-1F

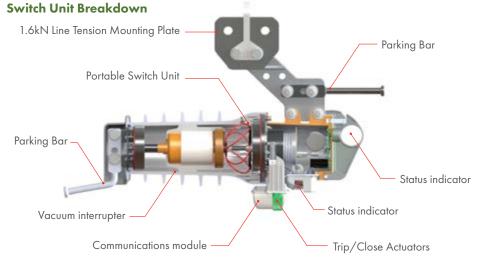
Description	Quantity
Portable Switch Unit	3
Communications Module	6
Charger for Comm Module	3
Line Clamp Assembly	3
PC Antenna Kit	1
Rugged Case	1
Communications Module Attachment Tool	1

Lead and hardware assembly sold separately. See over.

Rated Voltage (kV)	27
Rated Impulse Withstand Voltage of Portable Switch Unit (kV)	125
Rated power frequency withstand voltage dry (kV)	60
Rated Continuous Current (A)	400
Rated Short Circuit Breaking Current (kA/s)	6.3 @ 0.5
Rated short time current (kA/s)	6.3 @ 0.5
Rated Mechanical Operations	2,000
Working Load Limit (WLL) (kg)	1,600



Siemens Portable Switch for Temporary Isolation - Cont.





CONTENTS

CLICK or SCAN to see the Siemens Portable Switch video made in conjunction with UK Power Networks.

CUSTOM Jumpers, Hardware & Hanging Assemblies built to your specifications by TEN



Accessories



Utilise the Nagaki (NGK) 2 ton double locking grips to secure the conductor during installation.



Quick pin bracket for fast and easy installation.



Leads available with stalk, clamp, ferrule or lug.

Order Guide

ltem	Kit Part No.	Component Part No.	Description	QTY
	-		Portable Switch Unit	3
	-	3AX1350-1E	Communications Module	6
	-	3AX1350-1F	Charger for Comm Module	3
1	3AX1350-5A-1F	3AX1350-3A	Line Clamp Assembly	3
	-	3AX1350-1C	PC Antenna Kit	1
	-	-	Rugged Case	1
		3AX1350-1G	Communications Module Attachment Tool	1
ditional Co	omponents			
	Pa	rt No. e.g.	Description	QTY
2	TENK960) (Victoria Spec)*	Line Tension Hanging Assembly	3
3	Ma	de to order*	Jumper Assemblies	6
4	TENA949		Quick Pin Bracket	3
5		TON-GRIP-L IDDLE-GRIP-L	Nagaki Grip 5 - 20mm Nagaki Grip 5 - 25mm	6

Contact TEN for options on jumpers, hardware & hanging assemblies sold separately.





See Storage Section for further information







Portable Earthing Devices (PED) - Overview

Commonly known as "Earth-sets, Earth-sticks, Earthing Devices, Portable Earthing Devices or PED's". These devices attach temporarily to de-energised conductors or contact points and a known earth.

PED's are safety devices that are type tested and manufactured to withstand the maximum fault current for the specific portion of the network being worked on in the event that the conductor or contact point becomes energised.

PED's are designed so that they provide enough time, usually several milliseconds to carry fault current long enough for a circuit breaker or fuse to interrupt the flow of current. Consult your local network or asset owner for applicable legislative requirements.

Order by completing the adjacent PED sheet

Storage, Care & Maintenance of PED's

Storage

To prolong the life of your PED's they should be:

- Neatly coiled in a protective carry bag
- Stored in a dedicated area away from sharp or heavy objects
- Stored in a cool dry area

Care & Maintenance

PED's should be visually inspected and cleaned with a suitable cleaning product before each use. Ensure that bolted connections are still tight, clamps are operating correctly and that there is no damage to cable or joints.

Remove from service and tag accordingly any PED with visual defects such as:

- Cuts
- Badly mashed or flattened cable
- Cracked or broken ferrules and clamps
- Exposed or broken strands
- Extensively damaged sheath material



SCAN or CLICK to download a copy of the PED order form

- Swollen jacket or soft spots indicating internal corrosion
- PED's should never be modified under any circumstance without the consent of the manufacturer.
- Components and assembly methods used are fault current type tested, so exact manufacturer specifications must be used at all times.

NOTE: PED's are intended to carry fault current once. After being subjected to fault current they should be removed from service and destroyed.

References: IEC 61230, ASTM F855

Cleaner - Rubber Goods

A specially formulated cleaner for removing GREASE – DIRT – CARBON

- No mixing required
- Excellent cleaning power
- Harmless to all elastomers (rubbers)
- Multiple package options
- Environmentally friendly
- Non-toxic and non-corrosive

Rubber Goods cleaner contains no hazardous ingredients and is pH **neutral**

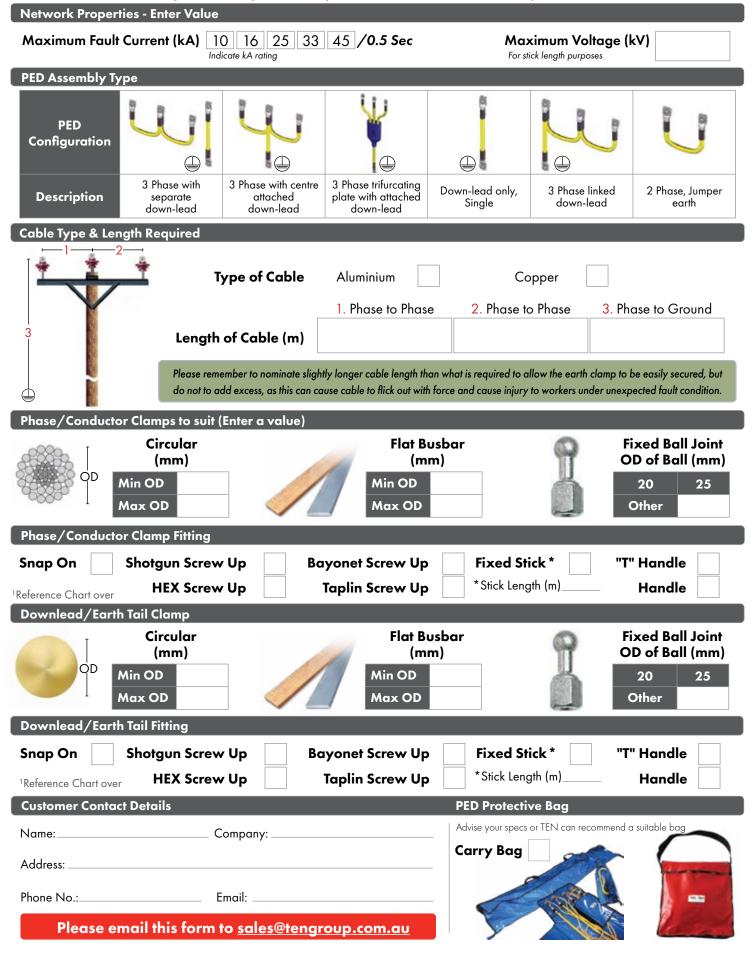
Part No.	Description
RBG-1	Individual Sachet
RBG-D72	Dispenser of 72 saturated wipes
RBG-35LR	950ml Bottle with sprayer
RBG-128	3.8L Bottle
RBG-640	18.9L Drum



CONTENTS

ORDER FORM - Portable Earthing Device

All details are required for quotation, please enter data where requested or circle sections



QLD/NT 07 3212 8999 VIC 03 9793 1622 TAS/SA 0499 996 441 WA 08 9455 5574 NSW/ACT 0417 631 443



ORDER FORM - Reference Chart



com.au QLD/NT 07 3212 8999 VIC 03 9793 1622 TAS/SA 0499 996 441 WA 08 9455 5574 NSW/ACT 0417 631 443





Operate Switches Safely



Black Non-Slip Mat

Equipotential Earth Mats

Part No. Various

The Kri-Tech Bond Mat System is designed and high voltage tested to protect workers who come in contact or have the potential for electrical contact.

- Establishes temporary equipotential zone during energised and de-energised work practices
- Prevents workers from being exposed to hazardous differences in electrical potential
- Portable, versatile and lightweight
- Non-slip black matting also available ideal for use in wet environments
- Manufactured from high amperage tinned copper braid sewn into grid pattern onto vinyl/polyester fabric

Suitable for a wide range of applications including:

- Making cable terminations on transformers and in cubicles
- Opening or closing overhead air breaks
- Working on control boxes of regulators, reclosers, capacitors, pad mounted switches
- Stringing Operations

Part No.	Size (m)	Colour	Description
KTMNS5-5-1.5NT-A	1.5 x 1.5	Black (Non-slip)	Earth, mat, equipotential, 1.5m lead term to Screwdriver Clamp, Kri-Tech
KTM5-5-1.5NT-A	1.5 x 1.5	Orange	Earth, mat, equipotential, 1.5m lead term to Screwdriver clamp, Kri-Tech
KTM1010-2X1NT-A	3.0 x 3.0	Orange	Earth, mat, equipotential, 2 x 1m leads term to Screwdriver clamp, Kri-Tech

Non-terminated options available on request Custom Sizes & Options available



See Storage Section for further information





Contact TEN for information on the range of custom Stringing Machine Earthing solutions









Earths - Stringing (Rolling)

• Consider Conductor OD & Fault Current Rating

Part No.	Description	Conductor OD (mm)	Downlead	Fault Rating (kA/sec)	Manufacturer	
MTR052	Stringing Earth	Max 70	6m x 50mm² CU	10/0.4	Tesmec	
9738	Stringing Earth	4.1 to 28.5	*Sold separately	19.1/.05	Hastings	
78000	Stringing Earth	3 to 41	*Sold separately	25/0.5	Salisbury	
A78000	Stringing Earth with 2 earth studs	3 to 41	*Sold separately	25/0.5	Salisbury	

*Contact TEN for your earth lead requirements





• Earth Leads available on request

• Ideal for stringing and re-conductoring

Discharge Kits

Discharge Stick - Hastings

- Safely drains capacitive charge after a circuit has been de-energised
- Safely drains static discharge
- Insulating stick with hand-guard and rubber end cap
- Stainless steel hook
- Earth lead included

- Supplied with or without clamp
- Stick tested to ASTM F-711
- Discharge limiting resistor sold separately
- Earth cable is copper with yellow neoprene jacket
- LCM 12H/12 Clamp used

Part No.	Stick Length/OD (mm)	Hook Opening/OD (mm)	Lead Length (mm)
A1004-CLCM			1.8
A1006-CLCM	600/32	34.9/6.35	3.0
A1008-CLCM			6.0
Part No.	Description	Rating	
6753	Discharge Limiting Resistor	10kV, 10MegOhm	





Volt Meter & Discharge Kit AC System DC Link Capacitor

- Used to safely detect and drain capacitive charge after a circuit has been de-energised
- Detector used to properly measure the AC system DC link voltage before performing any work on any high voltage components, and to provide a discharge procedure for the AC system DC link capacitors in the case of failure of the built-in discharge circuits.

Customisable kits to suit your electric vehicle

Example Kit Includes:

- DVM-80UVM Universal Digital Voltmeter with Second Probe
- 3.65m Coiled Interconnecting Cable
- 2 x Brass Cup Probe Tips
- 1 set Discharge Probes
- 2 x 600mm Extension Sticks

- 2 x 600mm Universal Sticks
- 2 x Hand Guards
- Class 1 Insulating Gloves
- Leather Outer Gloves
- Cotton Inner Gloves
- Carry Case





QUEENSLAND

2B, 605 Zillmere Road ZILLMERE 4034 P +61 7 3212 8999

- W www.tengroup.com.au
- E salesqld@tengroup.com.au

TEN HIRE

2B, 605 Zillmere Road ZILLMERE 4034 P +61 7 3212 8999

W www.tenhire.com.au

E hire@tengroup.com.au

NEW SOUTH WALES

Suite F2, Level 1 152-156 Pacific Highway TUGGERAH NSW 2259 P +61 417 631 443 E salesnsw@tengroup.com.au

VICTORIA

Unit 16, 191-195 Greens Road, DANDENONG STH VIC 3175

- P +61 3 9793 1622
- E salesvic@tengroup.com.au

WESTERN AUSTRALIA

4/15 Baile Road CANNING VALE WA 6155 P +61 8 9455 5574

E saleswa@tengroup.com.au

TASMANIA | STH AUSTRALIA

Unit 19, 15 Stanton Place CAMBRIDGE TAS 7170 P +61 499 996 441

- F +01 499 990 441
- E salestas@tengroup.com.au

tengroup.com.au